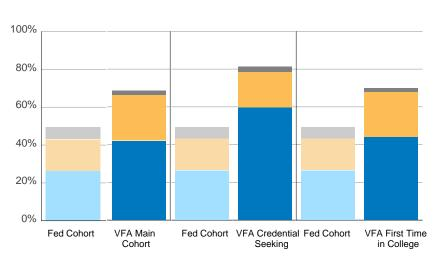
Federal Cohort Year: Fall Students 2015

VFA Cohort Year: Fall Students 2015

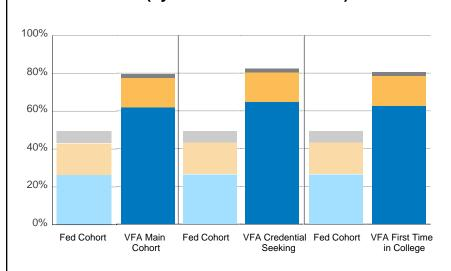
Comparison of the college's IPEDS (federal) graduation rate to the college's VFA Six-Year Outcomes

Federal Grad Rate (IPEDS) Compared to VFA Outcomes (by VFA full-time and part-time students)



	IPEDS Fed Cohort	VFA Main Cohort	VFA Credential Seeking	VFA First Time in College
Still Enrolled	6.1%	2.4%	2.9%	2.0%
No Award (Transfer)	16.9%	24.2%	18.8%	23.6%
Total Earned Awards**	26.3%	42.2%	59.8%	44.1%

Federal Grad Rate (IPEDS) Compared to VFA Outcomes (by VFA full-time students)



	IPEDS Fed Cohort	VFA Main Cohort	VFA Credential Seeking	VFA First Time in College
Still Enrolled	6.1%	2.0%	2.1%	2.1%
No Award (Transfer)	16.9%	15.7%	15.7%	16.0%
Total Earned Awards**	26.3%	61.7%	64.6%	62.5%

Federal Graduation Rate Cohort:

• Fall entering, first-time, full-time degree seeking students. For more information: http://nces.ed.gov/ipeds/glossary/index.asp?id=812

VFA Cohort Types:

- Main Cohort: fall entering, first time at reporting institution, "all students".
- Credential Seeking: fall entering, earned 12 credits by end of year two.
- First Time in College: fall entering, first time in any post-secondary institution.

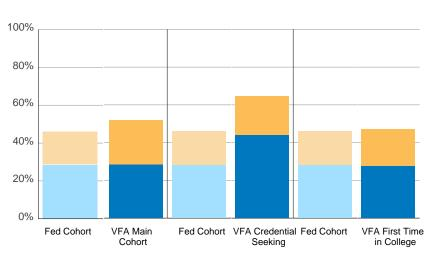
Note: This is a baccalaureate degree granting college; therefore cohort data for Fall Students 2015 is not available and data for "Still Enrolled" is not available.

^{**}VFA Total Earned Awards = Bachelor's degrees, associate degrees and certificates.

VFA Cohort Year: Fall Students 2015

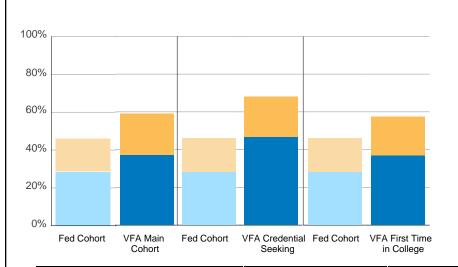
All VFA college's comparison of IPEDS (federal) graduation rate to VFA Six -Year Outcomes

Federal Grad Rate (IPEDS) Compared to VFA Outcomes (by VFA full-time and part-time students)



	IPEDS Fed Cohort	VFA Main	VFA Credential	VFA First Time in
		Cohort	Seeking	College
No Award (Transfer)	17.9%	23.2%	20.5%	19.6%
Total Earned Awards**	28.2%	28.5%	44.2%	27.6%

Federal Grad Rate (IPEDS) Compared to VFA Outcomes (by VFA full-time students)



	IPEDS Fed Cohort	VFA Main Cohort	VFA Credential Seeking	VFA First Time in College
No Award (Transfer)	17.9%	21.8%	21.4%	20.6%
Total Earned Awards**	28.2%	37.2%	46.6%	36.7%

Federal Graduation Rate Cohort:

• Fall entering, first-time, full-time degree seeking students. For more information: http://nces.ed.gov/ipeds/glossary/index.asp?id=812

VFA Cohort Types:

- Main Cohort: fall entering, first time at **reporting** institution, "all students".
- Credential Seeking: fall entering, earned 12 credits by end of year two.
- First Time in College: fall entering, first time in any post-secondary institution.

^{**}VFA Total Earned Awards = Bachelor's degrees, associate degrees and certificates.