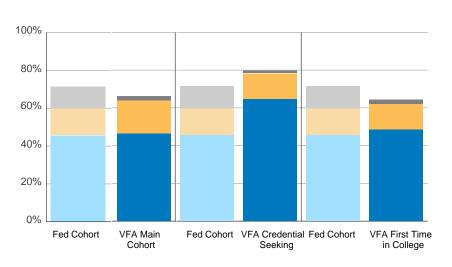
Federal Cohort Year: Fall Students 2016

VFA Cohort Year: Fall Students 2016

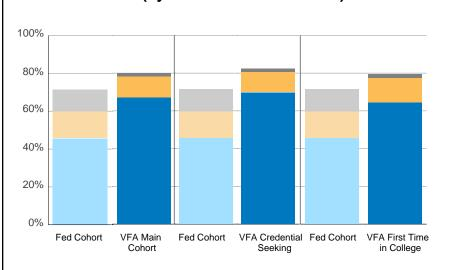
### Comparison of the college's IPEDS (federal) graduation rate to the college's VFA Six-Year Outcomes

# Federal Grad Rate (IPEDS) Compared to VFA Outcomes (by VFA full-time and part-time students)



	IPEDS Fed Cohort	VFA Main Cohort	VFA Credential Seeking	VFA First Time in College
Still Enrolled	11.8%	2.4%	1.6%	2.5%
No Award (Transfer)	14.4%	17.4%	13.5%	13.5%
Total Earned Awards**	45.4%	46.4%	64.6%	48.5%

## Federal Grad Rate (IPEDS) Compared to VFA Outcomes (by VFA full-time students)



	IPEDS Fed Cohort	VFA Main Cohort	VFA Credential Seeking	VFA First Time in College
Still Enrolled	11.8%	1.9%	1.7%	2.2%
No Award (Transfer)	14.4%	11.3%	10.9%	12.8%
Total Earned Awards**	45.4%	66.9%	69.7%	64.5%

#### **Federal Graduation Rate Cohort:**

• Fall entering, first-time, full-time degree seeking students. For more information: http://nces.ed.gov/ipeds/glossary/index.asp?id=812

#### **VFA Cohort Types:**

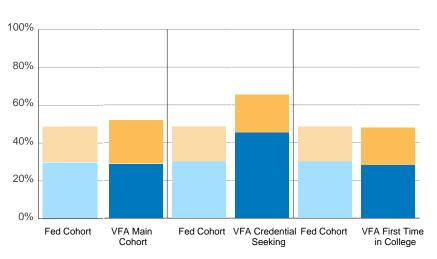
- Main Cohort: fall entering, first time at **reporting** institution, "all students".
- Credential Seeking: fall entering, earned 12 credits by end of year two.
- First Time in College: fall entering, first time in any post-secondary institution.

<sup>\*\*</sup>VFA Total Earned Awards = Bachelor's degrees, associate degrees and certificates.

VFA Cohort Year: Fall Students 2016

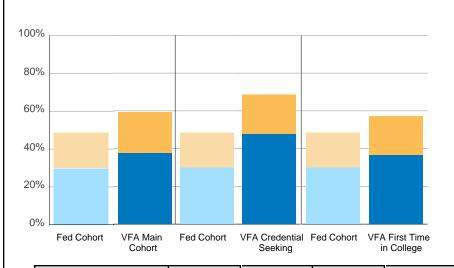
### All VFA college's comparison of IPEDS (federal) graduation rate to VFA Six -Year Outcomes

# Federal Grad Rate (IPEDS) Compared to VFA Outcomes (by VFA full-time and part-time students)



	IPEDS Fed	VFA	VFA	VFA
	Cohort	Main	Credential	First Time in
		Cohort	Seeking	College
No Award (Transfer)	18.7%	23.2%	20.2%	20.0%
Total Earned Awards**	29.8%	28.7%	45.2%	28.0%

## Federal Grad Rate (IPEDS) Compared to VFA Outcomes (by VFA full-time students)



	IPEDS Fed Cohort	VFA Main Cohort	VFA Credential Seeking	VFA First Time in College
No Award (Transfer)	18.7%	21.7%	21.0%	20.7%
Total Earned Awards**	29.8%	37.7%	47.7%	36.6%

#### **Federal Graduation Rate Cohort:**

• Fall entering, first-time, full-time degree seeking students. For more information: <a href="http://nces.ed.gov/ipeds/glossary/index.asp?id=812">http://nces.ed.gov/ipeds/glossary/index.asp?id=812</a>

#### **VFA Cohort Types:**

- Main Cohort: fall entering, first time at **reporting** institution, "all students".
- Credential Seeking: fall entering, earned 12 credits by end of year two.
- First Time in College: fall entering, first time in any post-secondary institution.

<sup>\*\*</sup>VFA Total Earned Awards = Bachelor's degrees, associate degrees and certificates.